JOM 23624

Alkylation and aldol reactions of acyl and phosphine ligand in $(\eta^5-C_5H_5)Fe(CO)(CH_3PPh_2)(COCH_2R)$

Halszka Stępowska and Aleksander Zamojski

Institute of Organic Chemistry, Polish Academy of Sciences, 01-224 Warsaw (Poland) (Received December 14, 1992)

Abstract

The effect of replacement of triphenylphosphine in CpFe(CO)PPh₃(COR) by methyldiphenylphosphine on the reactivity of the acyl ligand attached to Fe has been investigated. Reactions of anions generated from complexes $(\eta^5-C_5H_5)$ Fe(CO)(CH₃PPh₂)COCH₃ (5) and $(\eta^5-C_5H_5)$ Fe(CO)(CH₃PPh₂)COC₂H₅ (6) with a variety of electrophilic reagents gave mixtures of diastereo- and regio-isomeric products. The proportion of these was found to be independent of the type of base used for deprotonation but dependent on the stoichiometric base-to-complex ratio. The product of benzylation 12 gave methyl 3-phenylpropionate after decomplexation with NBS in methanol.

1. Introduction

There has recently been increasing interest in the synthesis, structure and reactivity of chiral transition metal complexes [1]. The presence of an organic ligand bonded to the chiral centre on the metal offers a number of potential applications in asymmetric reactions [2-4].

In continuation of our work on the chemistry and synthetic application of iron(II) complexes of the general formula $(\eta^5-C_5H_5)Fe(CO)(PPh_3)(COCH_2R)$ (1, R = OMe, Ph) [5,6], we undertook a study of the effect of changing the phosphine ligand. To our knowledge, only two reports have appeared on the reactivity of acyliron complexes containing phosphine ligands other than PPh₃. Liebeskind [7] reported the synthesis of the acetyliron species 2 and 3, the reactions of these complexes were rather disappointing. Davies [8] synthesized the enantiomeric complex (*R*)-4 and achieved enantioselective reduction of ethyl benzoylformate to ethyl mandelate.

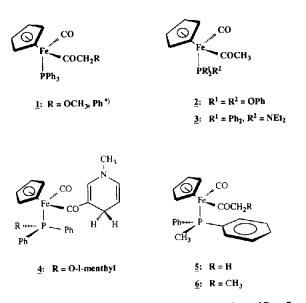
We expected that the presence of a suitable phosphine ligand (including chiral phosphines) complexed to iron might provide an efficient chiral system for asymmetric induction. This hope prompted us to initiate a preliminary study on the reactivity of acylirons containing methyldiphenylphosphine as the phosphine ligand.

2. Results and discussion

Two acylirons of the formula $(\eta^5 - C_5 H_5)$ Fe(CO)-(Ph₂PMe) (COR), R = Me (5) and R = Et (6) were prepared by the general method [9a,b] involving sodium amalgam reduction of dicyclopentadienyltetracarbonyldiiron, alkylation with methyl or ethyl iodides to form intermediate alkylation products and treatment with methyldiphenylphosphine. Complex 6 was described previously [9b]; we introduced modifications which improved its preparation. Full spectral data for the two complexes are listed in Table 1.

Although the conformation of 5 and 6 is not known, we suppose that it will be of pseudo-octahedral geometry, like other acylirons [10]. Molecular mechanics calculations [11] performed for 5 have shown that of three rotamers (around the Fe-P bond) that having the phosphine methyl group eclipsing the cyclopentadienyl ligand has the lowest strain energy, *ca.* 0.6 kcal/mol lower than the other two. It may be added that strain energy calculated for the acetyliron species, $(\eta^5-$ C₅H₅)Fe(CO)(PPh₃)(COCH₃), is *ca.* 6 kcal/mol higher than that for 5 indicating that additional strain is introduced when a phenyl replaces the methyl group

Correspondence to: Professor A. Zamojski.



*) For simplicity, the formulae in this paper depict complexes of R configuration although all compounds were racernic.

in the phosphine ligand. A molecular model of **5** also shows that the phosphine methyl group should be readily accessible to the attacking base.

Elaboration of the acyl ligand in acylirons usually occurs via reactions of the anion generated in the acyl ligand with electrophiles [1,2]. In the case of 5 and 6, it was conceivable that strong bases might deprotonate not only the α -position in acyl ligands but also in the methyl group in the phosphine ligand. For the lowtemperature generation of anions, n-butyl lithium ("BuLi) and lithium diisopropylamide (LDA) were employed as bases. Both bases behaved similarly, and so the majority of reactions were performed with "BuLi. Deprotonations of 5 were carried out in tetrahydrofuran solution at -78° C with complex-to-base ratios of 1:1, 1:2 and 1:5. The anions generated were quenched with alkyl halides or with aldehydes. Formally, anions generated from 5 can exist as two regioisomers, 7 and 8, and as a dianion 9 (Scheme 1).

2.1. Alkylation

When 1 molar equivalent of n-butyl lithium was used for deprotonation of 5 and the anion generated was treated with 1 molar equivalent of methyl iodide, a single product 10 was isolated, in 64% yield. Under similar conditions, allyl and benzyl bromides yielded the single coupling products 11 and 12, respectively (Table 2). In the case of ethyl iodide, in addition to 13 (36%), a second product, 14, was isolated in *ca*. 8% yield.

Compound 10 was found to be identical with 6 proving that methylation took place at the acetyl group. On the basis of ¹H NMR spectra, 11-13 were also shown to be products of alkylation in the acetyl group.

When the methylation reaction was repeated but with 2 molar equivalents of the base and 1 mol equivalent of methyl iodide, two products, 10 and 15, were obtained, each in over 20% yield.

Complex 15 was found to be the product of methylation in the phosphinic methyl group. This conclusion was reached from the ¹H NMR spectral data which revealed replacement of P-Me by P-Et signals, with the acetyl group signal left unchanged. In the mass spectrum of 15 a strong peak of the CpFePPh₂Et ion $(m/z 35.0648, C_{19}H_{20}PFe)$ replaced the CpFePPh₂Me ion (C₁₈H₁₈PFe, m/z 321.0494) found in the spectrum of 5. A similar structure was assigned to 14, also on the basis of ¹H NMR and MS data. A separate report will be published on the mass spectroscopy of acyliron complexes.

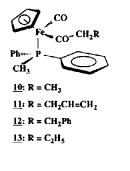
Metallation in the presence of a 2 molar amount of the base followed by methylation with 2 molar equivalents of methyl iodide led to three products: 10 (23%), 15 (5%) and 17 (67%). The major product was judged to be the bis-methylated product 17 from the ¹H NMR and MS data. The corresponding reactions of 5 with

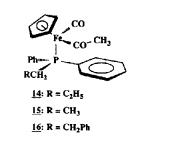
Complex	Yield	m.p.	¹ H NMR (in $C_6 D_6$ solution) ^a	Formula	MS(m/z)		IR (KBr)
no.	(%)	(°C)	δ in ppm (J Hz)		Calc	Found	ν (CO) (cm ⁻¹)
5	84	123-124	4.21 (d, 5H, J(PH) = 1.31, Cp)	C ₂₁ H ₂₁ FeO ₂ P	392.0628	392.0632	1920
5			2.43 (d, 3H, $J(PH) = 0.76$, COCH ₃)				1615
			1.86 (d, 3H, $J(PH) = 9.27$, $CH_3 - P$)				
6	89	109-110	4.23 (d, 5H, $J = 1.28$, Cp)	$C_{22}H_{23}FeO_2P$	406.0785	406.0783	1930
			2.82 (dd, 1H, $J'_{\alpha\alpha} = 16.29$, H _a)				1620
			2.46 (dd, 1H, H'_{α})				
			1.86 (d, 3H, $J(PH) = 9.34$, CH ₃ -P)				
			$0.95 (t, 3H, J = 7.27, CH_3CH_2)$				

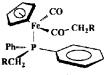
TABLE 1. Yields, m.p. and spectral data for 5 and 6

^a The signals of the aromatic protons appear at δ 7.1–7.5.

H. Stępowska, A. Zamojski / Alkylation and aldol reactions of acyl and phosphine ligands





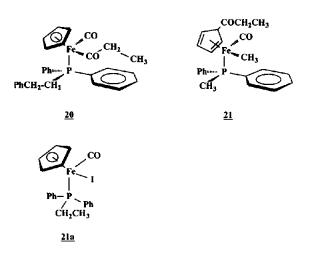




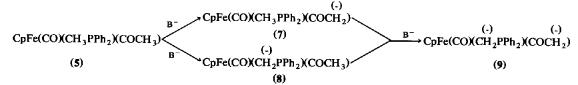
ethyl iodide or benzyl bromide, with the reagents in 1:2:2 ratio, gave very similar results (Table 2, entries 7 and 8).

Alkylation of the other complex, the propionyliron 6, was performed with a 1:1:1 ratio of complex, base and alkyl halide. From the methylation reaction, a single product was isolated and identified as 17, *i.e.* methylation had occurred in the P-methyl group. The corresponding product 20 was obtained from benzyl bromide.

When the methylation was performed with 2 molar equivalents of the base, two products were obtained in



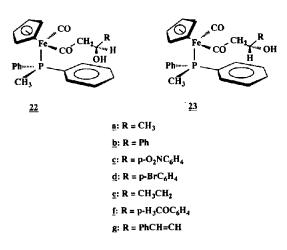
76% and 23% yield. One of them, complex 21, was identified on the basis of ¹H NMR and HR-MS data (Tables 5 and 6) as the product of propionyl group migration from Fe to Cp and methylation at the iron atom. Davies [13] described a similar methylation with rearrangement for $[(\eta^5-C_5H_5)Fe(CO)(PPh_3)-$ (COC₆H₅)] and several other acylirons. The interpretation offered by Davies [13] involved deprotonation of the cyclopentadienyl ligand, migration of the benzoyl group from Fe to Cp, and methylation of the iron anion. Experiments with optically active complexes [12] have shown that rearrangement-methylation sequence is associated with racemization at the iron centre. We think that formation of 21 follows a similar pattern, indicating that deprotonation of the cyclopentadienyl ligand occurs more readily than that at the α -position of the propionyl ligand.



Scheme 1.

TABLE 2. Yields of alkylation products 10-19 for various molar ratios of reagents

Entry no.	Molar ratio 5 base RX	Complex no.	Yield (%)	Complex no.	Yield (%)	Complex no.	Yield (%)
1	1:1:1	10	64				
2		11	35	_		_	_
3		12	74	_	_	_	_
4		13	36	14	8.5	_	_
5	1:2:1	10	21	15	21	_	_
5	1:2:2	10	23	15	5	17	67
7		13	17	14	- 7	18	61
3		12	6	16	, б	19	78



The minor, iodine-containing product, was tentatively judged to be structure 21a on the basis MS fragmentation data.

In order to confirm that decomplexation had followed the usual course [14], complex 12 was treated with N-bromosuccinimide in methanol, to yield methyl 3-phenylpropionate in 76% yield.

2.2. Aldol reactions

Aldol reactions were carried out with the anion generated from 5. The reagents, *i.e.* the complex; "BuLi, and aldehyde were taken first in 1:1:1 ratio. Acetaldehyde gave two diastereoisomeric products, 22a and 23a, in 62% yield and in 4.8:1 ratio.

Similar results were obtained with benzaldehyde and *p*-nitrobenzaldehyde (Table 3, entries 2 and 3). Surprisingly, with *p*-bromobenzaldehyde, the proportion of diastereomeric products 22d and 23d was reversed (Table 3, entry 4). Under these conditions no substitution in the phosphine ligand was observed.

When 2 equivalents of the base were employed $(5:^{n}BuLi: aldehyde = 1:2:1)$ for the reaction with acetaldehyde, besides the expected aldol products 22a and 23a, some of the phosphine-substituted product 24a was isolated.

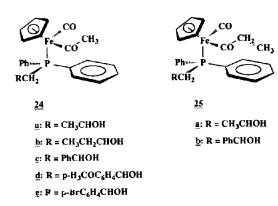
Propionaldehyde yielded only 22e, in a low yield (12%), and traces of a phosphine-substituted product 24b. With benzaldehyde and p-methoxybenzaldehyde the products 22b and 22f dominated over stereoisomers 23b and 23f; phosphine-modified products 24c and 24d were isolated in 7% and 14% yield, respectively. Again, p-bromobenzaldehyde yielded distinctly more 23d than 22d and the phosphine-modified product 24e was also isolated, in 27% yield.

Increasing the amount of base for generation of the anion to 5 molar equivalents and treating the anion with *p*-bromobenzaldehyde, markedly enhanced the stereoselectivity of the reaction, but at the cost of a decreased yield (Table 3, entry 12). Cinnamaldehyde did not show any stereodiscrimination in this reaction, and yielded **22g** and **23g** in 1:1 ratio. When the ratio of acetaldehyde in this reaction was increased to two molar equivalents, the yield of aldol-type products **22a** and **23a** fell to 49%, with loss of the stereoselectivity, and the phosphine-modified product **24a** was obtained in 40% yield.

The phosphine-substituted products 24, although not very stable, did not undergo further reaction, e.g.those leading to styrene-type products. This shows that the P-methylene anion 7 is not of the ylid type. Condensation of the anion generated from propionyliron 6

TABLE 3. Yields of aldol condensation products 22a-g, 23a-g and 25a,b for various molar ratios of reagents

Entry	Molar ratio 5 BuLI RCHO	Complex no.	Yield (%)	Complex no.	Yield (%)	Complex no.	Yield (%)
1	1:1:1	22a	51.4	23a	10.6	_	
2	1:1:1	22b	46.3	23b	17.7	-	
3	1:1:1	22c	33.3	23c	7.7	-	
4	1:1:1	22d	8.2	23d	29.8	-	
5	1:2:1	22a	46.4	23a	11.6	24a	5
6	1:2:1	22e	12.0	23e	-	24e	Trace
7	1:2:1	22b	46.5	23b	14.5	24b	7
8	1:2:1	22d	5.2	23d	52.8	24d	27
9	1:2:1	22f	44.6	23f	12.4	24f	14
10	1:2:1	22g	23.0	23g	23.0	24g	-
11	1:2:2	22a	24.5	23a	24.5	24a	40
12	1:5:1	22d	trace	23d	8.9	24d	30
	6 BuLi RCHO						
13	1:1:1					25a	36.1
14	1:1:1					25b	40.4



with acetaldehyde or benzaldehyde (with the reagents taken in 1:1:1 ratio) led to products 25a and 25b, respectively. Their structures were derived from ¹H NMR and MS data (Tables 3, 5). As for alkylation, reaction took place only at the phosphine methyl group.

Products 24a-e and 25a,b were mixtures of diastereoisomers (two Cp signals in ca. 5-3:1 proportions). We did not succeed in separating these products.

It is known that replacement of the lithium cation by tin(II) or diethylaluminium cations [13,14] substantially increases the stereoselectivity of the anion generated from acetyliron in reactions with aldehydes. We examined the influence of these ions on the stereoselectivity of aldol reactions with the anion generated from 5. As the results in Table 4 demonstrate, high stereoselectivity was achieved, but the yields of products were rather low.

3. Conclusions

Any interpretation of the results of alkylation must take account of steric and electronic factors. It seems that steric accessibility of the protons to the base plays a substantial role in the reactivity of complexes 5 and 6. Apparently removal of a proton from a methyl group, whether located in the acetyl group or bonded to phosphorus atom, is easier than that from the methylene group in the propionyl ligand. In turn, deprotonation of the acetyl group in 5 occurs more readily than that of the P-methyl group. Alkylation of the anion 7 leads cleanly to the reaction at the acyl ligand. Some ion interchange $7 \rightleftharpoons 8$ is obviously possible as evidenced by the ethylation reaction (Table 2, entry 4).

Use of 2 molar equivalents of the base in the deprotonation of 5 promotes the formation of di-anion 9. Alkylation with 2 molar equivalents of alkyl halides leads to bis-alkylated complexes as the dominant products. The proportion of mono-alkylated side products is clearly in favour of the acyl-alkylated complexes which may arise from the higher nucleophilicity of the acetyl-derived anion or its easier steric accessibility to the reagent.

The results of the reaction of 5 with aldehydes strongly resemble those of alkylation. By controlling the complex to base ratio one can achieve reaction at the acetyl group or, with a 2 molar proportion of the base at the phosphine ligand.

In the case of complex 6, even when an equimolar amount of the base is used for deprotonation, reaction with aldehydes takes place only at the phosphine methyl group.

The yields of alkylation and aldol reaction products are good. The pronounced stereoselectivity of the aldol reaction is remarkable. The proportion of stereoisomers remains at least 3-5:1, whereas practically no stereodiscrimination could be observed for reaction of lithium enolate of $(\eta^5-C_5H_5)Fe(CO)(PPh_3)COCH_3$ with aldehydes [14].

We intend to continue further studies on reactions of acylirons containing other phosphine ligands.

4. Experimental details

All reactions were carried out under a dry argon atmosphere. Solvents were purified and distilled under argon before use. ¹H NMR spectra were recorded with Bruker AM-500 (500 MHz) and Varian Gemini (200 MHz) spectrometers, C_6D_6 solutions were used, with TMS as internal standard.

High resolution mass spectra (HR-MS) were obtained with a AMD-604 mass spectrometer. Infrared spectra were recorded on a Perkin-Elmer Model 597 double beam spectrophotometer calibrated with

TABLE 4. Yields of aldol condensation products 22b,c,e and 23b,c in the presence of counterions

Entry	Additive	Molar ratio 5 BuLi counterion RCHO	Complex no.	Yield (%)	Complex no.	Yield (%)
1	SnCl ₂	1:2:3:1	22b	_	23b	17
2	SnCl ₂	1:2:3:1	22c	1.5	23c	17.5
3	Et ₂ AICI	1:2:3:1	22Ь	13.6	23b	1.4
4	Et ₂ AlCl	1:2:3:1	22e	28	23e	-

TABLE 5. ¹ E	I NMR data for the	TABLE 5. ¹ H NMR data for the selected alkylation and aldol cond	aldol condensation products from 5 and 6		
Entry	Complex	δ(Cp)	&(COR)	b(CH ₃ P)	
•	по.	J(P, H) Hz		J(P, H) Hz	
-	11	4.21 (d, 0.88)	5.80 (m, 1H, H ₇); 5.05 (m, 2H, H ₈); 3.16 (ddd 1H, J _{ac} ' = 17.1, H _a); 2.15 (m, 2H, H _a ,H ₆)	1.82 (d, 9.20)	
2	12	4. 17 (d, 1.10)	3.27 (dd, 1H, J_{aa}^{aab} = 16.32, H _a); 3.14 (dd, 1H, J_{ab} = 6.09, H _B); 2.78 (dd, 1H, H', ? 561 (dd, 1H, J_{ab} = 13.71, H _a);	1.82 (d, 9.28)	
3	13	4.23 (d, 1.28)	2.90 (dd, 1H, $J_{\alpha\alpha'}$ = 16.02, H _{\alpha}); 2.50 (dd, 1H, $J_{\alpha\beta}$ = 6.84, H _a .); 1.50 (dd, 1H, $J_{\alpha\alpha'}$ = 16.02, H _{\alpha}); 2.50 (dd, 1H, $J_{\alpha\beta}$ = 6.84, H _a .);	1.83 (d, 9.28)	
4	15	4.14 (d, 1.00)	1.02 (lm, ztt, tr _β , tr _β ', t, ^g , voi (t, 5tt, 5tr, ^g , ⁻), ⁽¹⁾ / ₂ 2.65 (t ₅ 3H, COCH ₄); 2.24 (m, 2H, CH ₂ P); 0.81 (m, 3H, CH ₃ CH ₂ P)		
. vo	17	4.17 (d, 1.02)	2.91 (m, 2H, H _a , P–CH); 2.42 (m, 1H, H _a ,); 2.25 (m, 2H, CH ₂ P); 1.07 (i - 2u - CH - CO), 0.78 (m, - 3H - CH - D)		
6	21	4.87 (bs, 2H, H-2, H-5)	2.33 (q, COCH ₂ , $J = 14.22$); 1.15 (t, 3H, $J = 7.32$, CH ₂ (H ₂);	1.56 (d, 8.54)	
r	316	3.95 (bs, 2H, H-3, H-4)	0.11 (d, 3H, <i>J</i> = 6.2, CH ₃ Fe) 3 05 (m_1H H_2) 2 92 (dd_1H_J_i=17.47, H_i): 2.63 (dd.1H, <i>J</i> _s=9.37, H_2):	1.76 (d. 9.40)	
~	8		$1.05 (d, 3H, J_{B}) = 6.19, H_{V}$		
æ	22b	4.10 (d, 1.28)	4.85 (dd, 1H, $J = 9.71$, H $_{\beta}$); 4.65 (bs, 1H, OH); 3.26 (dd, 1H, $J_{\alpha\alpha'} = 17.40$, H $_{\alpha'}$); 2.95 (dd, 1H, $J_{\alpha\alpha} = 9.50$, H $_{\alpha'}$)	1. /y (a, y. 34)	
6	22c	4.12 (d, 1.29)	5.95 (m, 1H, H_{μ}); 4.65 (s, 1H, OH); 3.01 (dd, 1H, $J_{aa'} = 17.48$, H_{a}); 2.65 (dd. 1H, $J_{a} = 9.61$, H, .)	1.77 (d, 9.40)	
10	22f	4.12 (d, 1.32)	4.84 (m, 1H, $H_{e,1}^{a,b}$) 4.58 (s, 1H, OH); 3.30 (s, 3H, OCH ₃); 3.28 (dd. 1H, $J_{e,1}^{a,b}$) = 17.48, H, b; 2.96 (dd. 1H, $J_{e,2}^{a}$ = 9.57, H, b)	1.78 (d, 9.38)	
11	22e	4.17 (d, 1.32)	3.85 (bs, 1H, OH); 3.64 (m, 1H, H _{\beta}); 3.05 (dd, 1H, J_{aa} , = 17.45, H _a); 2.72 (dd, 1H, J_{aa} = 8.80, H _a ,); 2.42 (m, 2H, H _a ,), 0.90 (t, 3H, J_{ba} = 7.22, CH ₃)	1.77 (d, 9.38)	
12	23a 73F	4.19 (d, 1.16) 4.15 (d, 1.34)	4.24 (m, 1H, H_{β}); 3.22 (dd, 1H, $J_{aa'} = 16.72$, H_{a}); 2.42 (dd, 1H, $J_{a\beta} = 9.37$, $H_{a'}$) 5.27 (dt, 1H, $T_{a} = 10.07$, H, Y_{a} , 3.40 (dd, 1H, $T_{a'} = 16.85$, H.):	1.74 (d, 9.36) 1.72 (d. 9.30)	
51	07	(+C.1, u) (1.4	2.2 (uu, 111, $3_{\alpha\beta} = 10.00$; $11_{\beta\beta}$; 2.75 (uu, 111; $3_{\alpha\alpha}$ ' = 10.00; 11_{α} '; 2.78 (dd, 114, H' _a)		
14	23c	4.17 (d, 1.34)	5.02 (m, 1H, H _g); 4.65 (bs, 1H, OH); 3.01 (dd, 1H, $J_{aa'} = 17.48$); 2.65 (dd, 1H, $J_{aa} = 9.61$, H $_{aa'}$)	1.77 (d, 9.40)	
15 16	PET	4.15 (d, 1.21) 4 16 (d. 1.30)	5.05 (m, 1H, H ₀); 3.35 (dd, 1H, J_{ac} = 16.85, H _a .); 2.56 (dd, 1H, J_{ab} = 9.96, H _a .) 5.33 (m, 1H, H, 2); 4.60 (hs, 1H, OH); 3.60 (dd, 1H, J_{-1} = 16.45, H, 2):	1.72 (d, 9.30) 1.75 (d, 9.28)	
e c	5 f	4.27 (d. 0.90)	3.30 (c, 3H, OCH ₃); 2.76 (d, 1H, $J_{ab} = 10.06$, H $_{a}$) 5.03 (m, 1H, CH(OH); 3.36 - 336 (m, 2H, H, $-$ H, 2.81 (m, 2H, CH, -P);		
			1.16 (t, 3H, CH ₃)		
		\$ (J(PH) Hz)			1
18	24e	4.8-5.0 (m, 1H, CHOH); 4.26 а 2 выс. зн. сн. сО): 2 60-2 77	4.8–5.0 (m, 1H, CHOH); 4.26 and 4.20 (2d, 5H, J(Cp,P) 1.20, 1.40, two Cp signals in 1:3.5 proportion); 2 as (e_ 2H_CO): 2 60–2 77 (m_ 2H_PCH_OH)		
19	25h	4.9–5.1 (m, 1H, CHOH); 4.33 a (AB system, 2H, COCH, CH, 1);	4.9–5.1 (m, 1H, CHOH); 4.33 and 4.28 (28, 5H, two Cp signals in 1:4.7 proportion); 3.37 and 3.15 (AB system, 2H, COCH ₂ CH ₃); 2.78–2.88 (m, 2H, PCH ₂); 1.13 (t, 3H, COCH ₂ CH ₃)		
					1

TABLE 5. ¹H NMR data for the selected alkylation and aldol condensation products from 5 and 6

.

polystyrene film (1602 cm⁻¹). Reactions were monitored by TLC on Merck Alu-Plates (0.2 mm), and column chromatography was performed on silica gel (70–230 mesh). Melting points are uncorrected.

Commercial n-butyllithium (1.6 M solution in nhexane) and a 1.5 M solution of diethylaluminium chloride in toluene were used. Anhydrous tin dichloride was prepared by the reported method [15].

Complex 5 was obtained in 84% yield by a published method [9a,b].

4.1. Synthesis of $(\eta^5 - C_5 H_5)Fe(CO)(CH_3 PPh_2)COC_2 H_5$ (6)

To a solution of η^5 -cyclopentadienyldicarbonyliron anion (obtained from 3.5 g of dicyclopentadienyltetracarbonyldiiron) in 30 ml THF ethyl iodide (3.2 g, 0.02 mol) was added dropwise. The mixture was stirred for 12 h at room temperature, then the THF was removed in vacuo and the residue was extracted under argon with hexane $(2 \times 50 \text{ ml})$. The extract was evaporated to dryness and the crude ethylation product, $(\eta^5 - C_5 H_5)Fe(CO)_2 C_2 H_5$, was obtained as pale yellow oil in 90% yield (3.6 g). This was refluxed in acetonitrile (50 ml) with methyldiphenylphosphine (3.8 g) for 60 h. After the reaction was complete (TLC), the solvent was removed and the residue was chromatographed on silica gel with hexane/ethyl acetate (3:1) as eluent. Compound 6 was obtained as an orange powder in 89% yield (6.3 g).

4.2. Alkylation of $(\eta^5 - C_5 H_5)Fe(CO)(CH_3 PPh_2)COCH_3$ (5)

To a solution of 5 (0.15 g, 0.38 mmol) in THF (10 ml), cooled to -78° C was added, n-butyl lithium (0.25 ml, 0.38 mol in the case of 1:1 molar ratio of reagents). The mixture turned red, and was stirred for 15 min and then the appropriate amount of alkyl halide (e.g. benzyl bromide 0.065 g, 0.38 mmol) was added. The mixture was stirred at -78° C for a further 30 min and then allowed to warm to room temperature. Thereafter addition of 1 ml of methanol quenched the reaction. Solvent was removed in vacuo and the residue was separated by column chromatography using hexane/ ethyl acetate (9:1) for elution. Eluted first was the product of alkylation at the phosphine methyl group (e.g. 16). Continued elution with hexane / ethyl acetate (4:1) gave the unchanged substrate (10-20%) and after change of the ratio of components in the eluent to 3.5:1.5, the product of alkylation in the acetyl ligand (e.g. 12) was obtained.

The same procedure was used for alkylation of 5 with methyl, ethyl, and allyl bromides. The yields of these reactions are listed in Table 2.

TABLE 6. High resolution mass spectral data for selected alkylation and aldol condensation products

Entry	Complex	m .p.	Formula	MS(m/z)		
	no.	(°C)		Calc	Found	
1	11	97- 99	C ₂₄ H ₂₅ FeO ₂ P	432.0941	432.0951	
2	12	131-132	C ₂₈ H ₂₇ FeO ₂ P	482.1098	482.1100	
3	13	103-105	C ₂₃ H ₂₅ FeO ₂ P	420.0941	420.0942	
4	15	114-116	C ₂₂ H ₂₃ FeO ₂ P	406.0785	406.0783	
5	17	113-115	C ₂₃ H ₂₄ FeO ₂ P	420.0941	420.0942	
6	21	Oil	C ₂₃ H ₂₅ FeO ₂ P	420.0942	420.0942	
7	22a	106-107	C ₂₃ H ₂₅ FeO ₃ P	436.0891	436.0889	
8	22ь	79 - 80	C ₂₈ H ₂₇ FeO ₃ P	498.1047	498.1049	
9	22e	Oil	C ₂₄ H ₂₇ FeO ₃ P	450.1047	450.1033	
10	23a	Oil	C ₂₃ H ₂₅ FeO ₃ P	436.0891	436.0889	
11	23d	146-147	C ₂₈ H ₂₆ FeO ₃ PBr	576.0152	576.0147	
12	24e	156-159	C ₂₈ H ₂₆ FeO ₃ PBr	576.0152	576.0147	

4.3. Alkylation of $(\eta^5 - C_5 H_5)Fe(CO)(CH_3 PPh_2)CO-CH_2CH_3$ (6)

n-Butyl lithium (0.52 ml, 0.74 mmol) was added dropwise with stirring to a solution of 6 (150 mg, 0.37 mol) in THF (10 ml) cooled to -78° C. A dark-red colour developed immediately. After 15 min methyl iodide (52 mg, 0.37 mmol) in THF (1 ml) was added, and the mixture was then evaporated to dryness *in vacuo* and the residue separated by column chromatography on a silica gel with hexane/ethyl acetate (4:1) as eluent. Eluted first was the green-coloured iodinecontaining product **21a** (37 mg, 23%). MS data; 490 [CpFeI(CO)(Ph₂PCH₂CH₃)], 462, 335, 248, 214 (Ph₂PCH₂CH₃). Eluted second was the rearrangement product **21** (104 mg, 76.5%). ¹H NMR data are given in Table 5 and HR-MS data in Table 6.

4.4. Reaction of $(\eta^5 - C_5 H_5)Fe(CO)(CH_3 PPh_2)COCH_3$ (5) with aldehydes

For the generation of anions from 5, the same procedure was employed as in the alkylation reaction. After addition of aldehyde, the mixture was stirred for 10 min at -78° C, then quenched with methanol and evaporated under reduced pressure to dryness. The products were isolated by column chromatography with hexane/ethyl acetate (1:1) as eluent. Eluted first were the RR/SS stereoisomers followed by those of RS/SR configuration.

The yields and proportions of the products are listed in Table 3. The ¹H NMR data are given in Table 5 and HR-MS data of selected products in Table 6. The experiments with counterions (Table 4) were performed as described previously [13].

References

- 1 S.L. Blystone, Chem. Rev., 89 (1989) 1663.
- 2 (a) R.P. Beckett, S.G. Davies and A.A. Mortlock, *Tetrahedron* Asymm., 3 (1992) 123; (b) S.C. Case-Green, S.G. Davies and

Ch.J.R. Hedgecock, Synlett, (1991) 781; (c) G.J. Bodwell and S.G. Davies, Tetrahedron Asymm., 2 (1991) 1075.

- 3 (a) L.S. Liebeskind, S. Hansson and A. Rubio, XVIIth Int. Corbohydrate Symposium, Paris, July 5-10, 1992, Abstr. 1L-A7, p. 17; (b) S. Hansson, J.F. Miller and L.S. Liebeskind, J. Am. Chem. Soc., 112 (1990) 9660.
- 4 Ch.M. Garner, J.M. Fernandez and J.A. Gladysz, Tetrahedron Lett., 30 (1989) 3931.
- 5 Z.-W. Guo and A. Zamojski, Pol. J. Chem., 66 (1992) 119.
- 6 Z.-W. Guo and A. Zamojski, Tetrahedron Lett., 33 (1992) 1105.
- 7 L.S. Liebeskind and M.E. Welker, Organometallics, 2 (1983) 194.
- 8 S.G. Davies, R.T. Skerlj and M. Whittacker, Tetrahedron Lett., 31 (1990) 3213.
- 9 (a) R.B. King, Organometallic Synthesis, Vol. 1, Academic Press, 1965, p. 145; (b) M. Green and D.J. Westlake, J. Chem. Soc. A, (1971) 367.

- 10 B.K. Blackburn, S.G. Davies and M. Whittacker, in I. Bernal (Ed.), Stereochemistry of Organometallic and Inorganic Compounds, Vol. 3, Elsevier, Amsterdam, 1989, p. 141.
- 11 PCModel-PI (4.0), Serena Software, Bloomington, USA.
- 12 S. Abbot, G.J. Baird, S.G. Davies, I.M. Dordor-Hedgecock, T.M. Maberly, J.C. Walker and P. Warner, J. Organomet. Chem., 289 (1985) C13.
- 13 L.S. Liebeskind, M.E. Welker and R.W. Fengl, J. Am. Chem. Soc., 108 (1986) 6328.
- 14 S.G. Davies, J.M. Dordor-Hedgecock, P. Warner, R.H. Jones and K. Prout, J. Organomet. Chem., 285 (1985) 213.
- 15 I. Vogel, Elementary Practical Organic Chemistry, Vol. 1, Longman London, 1962, p. 257.